

Home Search Collections Journals About Contact us My IOPscience

Bethe lattice solution of a model of SAW's with up to three monomers per site and no restriction

This article has been downloaded from IOPscience. Please scroll down to see the full text article.

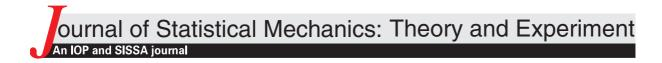
J. Stat. Mech. (2011) P01026

(http://iopscience.iop.org/1742-5468/2011/01/P01026)

View the table of contents for this issue, or go to the journal homepage for more

Download details: IP Address: 200.130.19.152 The article was downloaded on 29/11/2011 at 19:14

Please note that terms and conditions apply.



Tiago J Oliveira¹ and Jürgen F Stilck²

 1 Departamento de Física, Universidade Federal de Viçosa, 36570-000, Viçosa, MG, Brazil

² Instituto de Física and National Institute of Science and Technology for Complex Systems, Universidade Federal Fluminense, Avenida Litorânea s/n, 24210-346, Niterói, RJ, Brazil E-mail: tiago@ufv.br and jstilck@if.uff.br

Received 16 November 2010 Accepted 23 December 2010 Published 20 January 2011

Online at stacks.iop.org/JSTAT/2011/P01026 doi:10.1088/1742-5468/2011/01/P01026

Abstract. In the model with multiple monomers per site (MMS), polymeric chains are represented by walks on a lattice which may visit each site up to K times. We have solved the unrestricted version of this model, where immediate reversals of the walks are allowed (RA) for K = 3 on a Bethe lattice with arbitrary coordination number in the grand-canonical formalism. We found transitions between a non-polymerized and two polymerized phases, which may be continuous or discontinuous. In the canonical situation, the transitions between the extended and the collapsed polymeric phases are always continuous. The transition line is partly composed of tricritical points and partially of critical endpoints, both lines meeting at a multicritical point. In the subspace of the parameter space where the model is related to SASAW's (self-attracting self-avoiding walks), the collapse transition is tricritical. We discuss the relation of our results with simulations and previous Bethe and Husimi lattice calculations for the MMS model found in the literature.

Keywords: classical phase transitions (theory), phase diagrams (theory), polymers, copolymers, polyelectrolytes and biomolecular solutions

ArXiv ePrint: 1011.3759

Contents

1.	Introduction	2
2.	Definition of the model and solution in terms of recursion relations	5
3.	Thermodynamic properties of the model	8
4.	Final discussions and conclusions	14
	Acknowledgments	16
	Appendix A. Recursion relations for the ppf's and their ratios	17
	Appendix B. Determination of the location of the multicritical point	19
	References	20

1. Introduction

The thermodynamic behavior of polymers, either in solution or in a melt, may be studied using continuum or lattice models [1]. In particular, linear polymers in lattice models are usually described by self-avoiding and mutually avoiding walks on the lattice (SAW's). The excluded volume interactions are essential for reproducing the correct scaling behavior of the system [2]. This constraint also adds considerable difficulties to the study of the models, when compared to the case of random walks, where many statistical results are known analytically [3]. As an example of the effect of the self-avoidance constraint on the asymptotic properties of a single walk on a lattice, we may recall that, while the size of the region occupied by a random walk with ℓ steps on a lattice, measured by the end-toend distance or the radius of gyration, grows as $\ell^{1/2}$ in the limit $\ell \to \infty$, for lattices of dimension below 4, the asymptotic behavior for SAW's is described by an exponent which is larger than 1/2, and thus the size of the region occupied by the walk on these lattices grows faster with the number of steps of the walk when excluded volume interactions are present. For two-dimensional lattices this exponent is known to be equal to 3/4 [4]. We notice that since this exponent is larger than 1/d = 1/2 in this case, the density of monomers vanishes in the region occupied by the polymer.

The basic property which describes the behavior of a single self-avoiding walk on a lattice is the number of walks with ℓ steps, starting from the origin of the lattice. We may consider the walks to be chains, so the steps are bonds which link successive monomers of the polymeric chain. The number of monomers of a chain, which may be called its molecular weight M, is the number of lattice sites visited by the SAW, so $M = \ell + 1$. If we wish to study a single chain in the grand-canonical ensemble, where the number of monomers fluctuates, we associate a fugacity $z = \exp(\beta\mu)$ with each monomer in the chain, where $\beta = (k_{\rm B}T)^{-1}$ and μ is the chemical potential of a monomer. The grand-canonical partition function will then be given by

$$Y(z) = \sum_{M} C_M z^M,\tag{1}$$

doi:10.1088/1742-5468/2011/01/P01026

where C_M is the number of configurations of a chain with M monomers (M - 1 steps). Alternatively, this partition function may be viewed as the generating function for the numbers of chain configurations C_M . So far, all allowed configurations are associated with the same energy, and thus the model is athermal. The model defined in this way displays a phase transition; a non-polymerized phase is stable at low values of the fugacity z, and for fugacities above a critical value z_c a polymerized phase is stable, with a positive density of monomers placed on the lattice. At the critical fugacity, the density of the polymerized phase vanishes, so the polymerization transition is continuous. The critical value of the fugacity is related to the asymptotic behavior of the numbers of SAW's C_M in the large M limit. There is good numerical evidence that $C_M \sim M^{\gamma-1} q_e^M$, where the effective coordination number q_e is smaller than the coordination number of the lattice, and the critical exponent γ is equal to 4/3 in two dimensions, 7/6 in three dimensions and 1 in four dimensions or above [5]. The effective coordination number is the inverse of the critical fugacity $q_{\rm e} = 1/z_{\rm c}$, and it is easy to show that the grand-canonical partition function equation (1) is singular at this value of the fugacity, its asymptotic behavior being given by $Y(z) \sim A(1 - z)$ $q_{\rm e} z)^{\gamma}$. In the canonical ensemble, the system is critical in the thermodynamic limit $M \rightarrow q_{\rm e} z$ ∞ [6]. The recognition that the contributions to the high temperature series expansion of the *n*-vector model of magnetism in the limit $n \to 0$ reduce to SAW's on the lattice [7] has allowed the application of renormalization group methods to the polymer transition, linking this problem to the much studied ferromagnetic transition in the n-vector model.

The athermal polymerization model may be generalized by including attractive interactions between monomers located on first-neighbor sites and which are not connected by a polymer bond. This model of self-avoiding self-attracting walks (SASAW's) is usually used as an effective model for studying the behavior of a polymer in a poor solvent; the attractive interaction mimics the energetically unfavorable contact between solvent molecules and polymeric monomers [2]. Now, besides the monomer fugacity, an additional parameter is present in the model: the Boltzmann weight $\omega = \exp(\beta \epsilon)$, where $-\epsilon$ is the energy associated with each monomer-monomer interaction, and there will be a competition between the repulsive excluded volume interactions and the attractive interactions. The model reduces to the previous one for $\omega = 1$, and as ω is increased the continuous polymerization transition happens at lower values of the fugacity z, becoming discontinuous if ω exceeds a value $\omega_{\rm TC}$. Thus, a tricritical point is found in the phase diagram of the model at $(z_{\rm TC}, \omega_{\rm TC})$, as may be seen in the schematic diagram shown in figure 1. In the canonical situation, the system is always on the border between the non-polymerized and the polymerized phase [6]. At high temperatures (low values of ω), the polymerized phase is indistinguishable from the non-polymerized phase, and thus has vanishing monomer density. This phase is sometimes called the coil phase in the polymer physics literature. Below the tricritical temperature (called the θ point [1]), the chain is collapsed and the polymerized phase has nonzero density (the globule phase). Again it is possible to map the SASAW's model on a generalized ferromagnetic *n*-vector model [8]. In two dimensions, the tricritical point of the model has been studied in detail using transfer matrix techniques [9], and the tricritical value of the exponent which characterizes the scaling behavior of the radius of gyration is $\nu_{\rm t} = 4/7$ [10].

More recently, an alternative model has been proposed by Krawczyk *et al* [11] for the collapse transition of polymers. In this model, which we may call the MMS (multiple-monomers-per-site) model and is a generalization of the Domb–Joyce model [12], up to

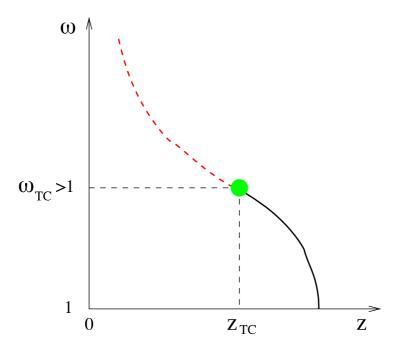


Figure 1. Schematic phase diagram of the model of self-attracting self-avoiding walks (SASAW's) on a lattice. The continuous polymerization transition is represented by a full line (black online) and the discontinuous transition is located at the dashed line (red online). Both transition lines are separated by a tricritical point, represented by the circle (green online).

K monomers may occupy the same site of the lattice. The canonical version of the model, with chains of fixed (large) number of monomers M, was studied for K = 3using computer simulations on the square and cubic lattices. Besides the case with no additional restrictions, which was named the RA (immediate reversals allowed) model by the authors, a more restrictive model, where the chain is not allowed to return to the lattice site that it occupied two steps before (the RF model), was also studied. Collapse transitions were found only for the RF model on the cubic lattice, indicating that, at least for this lattice, the restrictions seem to be essential for the existence of this transition. The weight of a site with two and three monomers in the model is ω_1 and ω_2 , respectively, and in the two-dimensional parameter space of the model defined by the variables $\beta_1 = \ln \omega_1$ and $\beta_2 = \ln \omega_2$, it seems that the collapsed polymerized phase (globule) is separated from the regular polymerized extended phase (coil) by lines of continuous and discontinuous transitions, the two transition lines meeting at a tricritical point. We note that, in the SASAW's model discussed above, the extended-collapsed transition in the canonical situation is continuous and of tricritical nature. One point which needs to be understood is the apparent absence of transitions in both models on the square lattice and in the RA model on the cubic lattice.

With motivation from the questions above, the grand-canonical version of the MMS model was studied on Bethe and Husimi lattices. Initially, both versions of the model (RA and RF) with K = 2 were solved on a Bethe lattice with general coordination number q [13]. Although these initial calculations for the models resulted in phase diagrams with some qualitative differences when compared to the usual behavior of SASAW's, a revision

using a different and better grounded procedure for finding the coexistence loci resulted in diagrams which are similar to the ones for SASAW's, in both cases (RA and RF), with continuous transitions between the polymerized phases in the canonical formalism [14]. The solution of the K = 2 RF model on the Husimi lattice [15] led to a phase diagram similar to the one found for the same model on the Bethe lattice. A natural interpretation of this model is to consider that monomers on the same lattice attract each other, and so the statistical weights of sites with one and two monomers will be $\omega_1 = z$ and $\omega_2 = \omega z^2$, where z is the fugacity of a monomer and $\omega = \exp(-\beta\epsilon)$ is the Boltzmann factor associated with the attractive energy ϵ of interaction between monomers on the same site. While the tricritical point in the Bethe lattice solution of the model corresponds to $\omega_{\rm TC} = 1$, the solution on the Husimi lattice shows the tricritical point located at $\omega \approx 1.09$, in the region of attractive monomer-monomer interactions, as expected. More recently, the RF model for K = 3 was solved on the Bethe lattice in the grand-canonical ensemble [6]. In the two-dimensional subspace of the three-dimensional parameter space used in the grand-canonical calculations which corresponds to the canonical phase diagram, again the transitions between the polymerized phases are always continuous. Two transition lines, one composed of tricritical points and the other of critical endpoints, meet at a multicritical point, not far from the region in the parameter space where the tricritical point was found in the original simulations of the K = 3 RF model on the cubic lattice.

Here we present calculations for the K = 3 RA model on the Bethe lattice, partially motivated by the surprising result in the original simulations that no transition was found for this unrestricted model between the polymerized phases, while at least in the K = 2case the Bethe lattice calculations revealed no qualitative differences in the phase diagrams of the RA and RF models, both similar to the one found for the SASAW's model. In section 2 we define the model in more detail and present its solution on the Bethe lattice in terms of recursion relations. The thermodynamic behavior of the model is determined by the fixed points of the recursion relations, together with a bulk free energy which is useful for locating the coexistence loci, and these results may be found in section 3. Final discussions and the conclusion are presented in section 4.

2. Definition of the model and solution in terms of recursion relations

We study the MMS-RA model proposed by Krawczyk *et al* in [11] in the core of a Cayley tree with arbitrary coordination number q. In this model, self-avoiding and mutually avoiding walks are considered but the excluded volume condition is relaxed, so each site of the tree may be occupied by up to K = 3 monomers, or, equivalently, each lattice site may be visited up to three times by the walks. No other restriction is imposed in the model, so immediate reversals of the walk are allowed (RA model), in contrast to the case for the more restrictive model studied in [6] where immediate reversals are forbidden (RF model), and thus a subset of the configurations of the walks considered here was included.

As usual, no endpoints of the walks are allowed in the bulk of the tree. Like in the original model [11], a walk is described by the sequence of sites that it visits, so the monomers placed on the same site are considered to be indistinguishable. A statistical weight ω_i is associated with a site occupied by *i* monomers, with i = 1-3. So, the grandcanonical partition function of the model will be given by

$$Y = \sum_{\text{conf}} \omega_1^{N_1} \omega_2^{N_2} \omega_3^{N_3}$$
(2)

doi:10.1088/1742-5468/2011/01/P01026

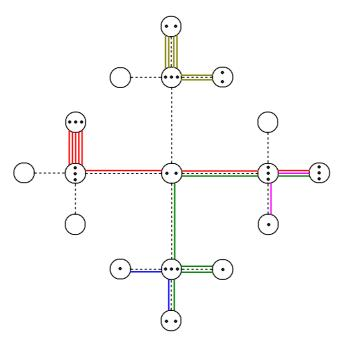


Figure 2. A contribution to the partition function of the model on a Cayley tree with q = 4 and 3 generations. The weight of this contribution will be $\omega_1^3 \omega_2^4 \omega_3^6$.

where the sum is over the configurations of the walks on the tree, while N_i , i = 1-3, is the number of sites visited *i* times by the walks. In figure 2, an example of a Cayley tree with three generations of sites is shown, as well as the contribution to the partition function which corresponds to the configuration of the walks in this case.

To solve the model on the Bethe lattice (the core of the Cayley tree) we start considering rooted subtrees, defining partial partition functions (ppf's) for them, where we sum over all possible configurations of the chains for a fixed configuration of the root of the subtree (this is the reason for calling the partition functions partial). The smallest set of root configurations that we need to consider is determined by the information needed to continue the chains which are incident on the root from above. We thus define fifteen partial partition functions g_i , i = 0, 1, ..., 14, shown in figure 3. The number of partial partition functions that we need to define for the RA model is larger than that for the RF model, where four root configurations were sufficient [6], since more configurations are allowed in the present case.

When we define the possible root configurations, with up to five polymer bonds on the root edge, it is important to notice that, since immediate reversals of the walk are now allowed, it is possible to have closed loops on the tree and the ppf's have to be carefully defined in order to avoid rings in the walks. This possibility does not exist in the RF model on the Bethe lattice. When rings are allowed, even the universality class of a polymer model changes to a magnetic model with n = 1 components in the order parameter, that is, to the universality class of the Ising model. Therefore, in ppf's with two or more bonds on the root edge, we need to distinguish between bond pairs that are connected (in earlier generations of the tree) and are not connected. In figure 3, we have four ppf's with two bonds in the root site (g_2 to g_5), for example. In bond pairs not connected by horizontal lines in our notation, such as in the root configurations for q_2

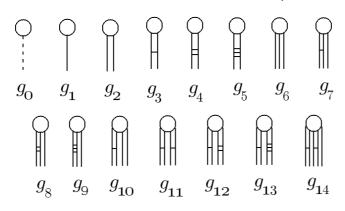


Figure 3. Illustration of the rooted subtrees which correspond to the partial partition functions. The meaning of the horizontal lines between bonds on the root edge is discussed in the text.

and g_6 (taken two by two) and one pair of g_{10} , the two walks will never meet on the tree at a site in earlier generations, or, in other words, if the walks are followed all the way to the surface of the tree, they end at different surface sites. When we draw horizontal lines connecting two bonds at the root edge, it means that they are connected to the same site in earlier generations and there are three possibilities for this: (1) the two bonds are connected to the same monomer of the root site (one line); (2) both walks are connected to the same monomer in some earlier generation and visit the same sites of the tree (two lines); and (3) the same as case 2, but the walks visit different sites of the tree (three lines). In the last case, the two *bonds* are distinguishable, because the sequences of visited sites are different if we begin in one or the other bond, although the visited sites are the same. These definitions are applied for every ppf with at least two bonds in the root site, and lead to the rather large number of ppf's that we need to define.

We then proceed with obtaining recursion relations for the ppf's, by considering the operation of attaching q-1 subtrees with a certain number of generations to a new root site and edge, thus building a subtree with an additional generation. In general, the partial partition function g'_i with an additional generation is the sum of contributions involving the parameters of the model ω_i and the partial partition functions g_i . The primes denote the partial partition function of the subtree with one more generation. The recursion relations for the 15 ppf's are rather long and may be found in the appendix A.

The ppf's are expected to grow exponentially with the number of iterations, so we define ratios of them, which usually remain finite in the thermodynamic limit. Furthermore, we notice in the above equations that some ppf's only appear in linear combinations; they are $(g_3 + g_4 + 2g_5)$, $(g_7 + g_8 + 2g_9)$ and $(g_{11} + 2g_{12} + 4g_{13})$. Thus, it is convenient to define the following ratios:

$$R_{1} = \frac{g_{1}}{g_{0}}, \qquad R_{2} = \frac{g_{2}}{g_{0}}, \qquad R_{3} = \frac{(g_{3} + g_{4} + 2g_{5})}{g_{0}}, \qquad R_{4} = \frac{g_{6}}{g_{0}}$$

$$R_{5} = \frac{(g_{7} + g_{8} + 2g_{9})}{g_{0}}, \qquad R_{6} = \frac{g_{10}}{g_{0}}, \qquad R_{7} = \frac{(g_{11} + 2g_{12} + 4g_{13})}{g_{0}} \qquad (3)$$
and
$$R_{8} = \frac{g_{14}}{g_{0}}.$$

doi:10.1088/1742-5468/2011/01/P01026

From the recursion relations for the ppf's, similar expressions may be obtained for the ratios, which are also shown in appendix A.

The grand-canonical partition function of the model on the Cayley tree may be obtained if we consider the operation of attaching q subtrees to the central site of the lattice, similar to the one used for deriving the recursion relations for the ppf's. The result will be

$$Y = g_0^q (1 + P + Q + S), (4)$$

where

$$P = \omega_1 (c_2 R_1^2 + c_1 R_2);$$

$$Q = \omega_2 (3c_4 R_1^4 + 9c_3 R_1^2 R_2 + 3c_3 R_1^2 R_3 + 6c_2 R_1 R_4 + 2c_2 R_1 R_5 + 3c_2 R_2^2 + 2c_2 R_2 R_3 + c_1 R_6);$$
(5a)
$$(5b)$$

$$S = \omega_3 (15c_6R_1^6 + 75c_5R_1^4R_2 + 90c_4R_1^2R_2^2 + 72c_4R_1^2R_2R_3 + 36c_3R_1R_3R_4 + 90c_3R_1R_2R_4 + 36c_3R_1R_2R_5 + 30c_5R_1^4R_3 + 12c_4R_1^2R_3^2 + 12c_3R_1R_3R_5 + 60c_4R_1^3R_4 + 24c_4R_1^3R_5 + 18c_3R_1^2R_6 + 3c_3R_1^2R_7 + 2c_2R_1R_8 + 15c_3R_2^3 + 18c_3R_2^2R_3 + 6c_3R_2R_3^2 + 12c_2R_2R_6 + 2c_2R_2R_7 + 4c_2R_3R_6 + 15c_2R_4^2 + 12c_2R_4R_5 + 2c_2R_5^2)$$
(5c)

where $c_i \equiv \binom{q}{i}$. We notice that the contributions to P, Q, S correspond to placing one, two and three monomers on the central site, respectively. Using the expressions above, we may obtain the densities at the central site of the tree, considering the configuration of this site for each contribution to the grand-canonical partition function equation (4). The densities of sites occupied by one (ρ_1) , two (ρ_2) and three (ρ_3) monomers are given, respectively, by

$$\rho_1 = \frac{P}{1 + P + Q + S},\tag{6a}$$

$$\rho_2 = \frac{Q}{1 + P + Q + S}, \qquad \text{and} \tag{6b}$$

$$\rho_3 = \frac{S}{1+P+Q+S}.\tag{6c}$$

The Bethe lattice solution of the model is defined by its thermodynamic behavior in the core of the tree, described by the densities just defined. The total density of monomers on the Bethe lattice, that is, the total number of monomers divided by the number of sites, is $\rho = \rho_1 + 2\rho_2 + 3\rho_3$, and will be in the range $0 \le \rho \le 3$.

3. Thermodynamic properties of the model

The thermodynamic phases of the system on the Bethe lattice will be given by the stable fixed points of the recursion relations, which are reached after infinite iterations of the recursion relations and thus correspond to the thermodynamic limit. We find three different stable solutions for the fixed point equations $R'_i = R_i$, associated with one non-polymerized phase (NP) and two polymerized ones (P1 and P2).

The NP phase is characterized by the fixed point $R_i = 0$ for all *i*, excluding i = 3 and i = 7. These last two may be obtained solving the equations

$$2b_2\omega_3R_3^2 + (b_1\omega_2 + 2b_1^2\omega_3^2 - 1)R_3 + (\omega_1 + b_1\omega_2\omega_3) = 0,$$
(7)

and

$$R_7 = \omega_2 + 2b_1\omega_3 R_3. \tag{8}$$

The quadratic equation for R_3 can be easily solved, but the explicit expression for R_3^{NP} is too large to be shown here. Looking at the equations (5) and (6) we see that $\rho = 0$ in the NP phase, as expected.

For the two polymerized phases all ratios are non-vanishing and, in order to obtain the fixed point values, we have to iterate the recursion relations or solve the fixed point equations numerically. In these phases, the density of monomers does not vanish. In the Be he lattice solution of the K = 3 RF model [6], also, two distinct polymerized phases were found, and they coexist in a region of the phase diagram. Here something similar happens, but while in the RF model the polymerized phases had different symmetries on the coexistence surface, here the densities ρ_1 , ρ_2 and ρ_3 are of the same order in the two coexisting phases. As may be seen below, the phase P2 has larger values for all densities on the coexistence surface. Another difference of the phase diagrams of the two models is that the surface where the two polymerized phases coexist is much smaller for the RA model than for the RF model. The phase transitions described below will be called continuous or discontinuous if the densities ρ_1 , ρ_2 and ρ_3 , conjugated to the statistical weights of the model, are continuous or discontinuous, respectively. It is important to remark that the metastable phases with double and triple occupation of sites, that appear in the RF model [6], are absent here. As is discussed in [13], the immediate reversal of the walk makes the probabilities for finding these configurations in the central site vanish.

The stability limits of all phases are obtained by calculating the Jacobian of the recursion relations:

$$J_{i,j} = \left(\frac{\partial R'_i}{\partial R_j}\right). \tag{9}$$

A fixed point is stable if the dominant eigenvalue of the Jacobian has a modulus smaller than unity, and the stability limit of the corresponding phase (spinodal) is located in the loci where this modulus becomes equal to unity.

In order to find the coexistence surfaces in the phase diagrams, we obtain the free energies of the thermodynamic phases of the model. This free energy cannot be calculated directly from the partition function equation (4), since it refers to the whole Cayley tree and, remembering that in the thermodynamic limit the number of surface sites corresponds to a finite fraction of the total number of sites, reflects the influence of the surface. The free energy per site in the core of the tree, which corresponds to the Bethe lattice solution, may be calculated following Gujrati's argument [16], which was also derived in another way in [6]. The result for the grand-canonical free energy per site on the Bethe lattice (divided by $k_{\rm B}T$) is

$$\phi_b = -\frac{1}{2} \left[q \ln \left(D \right) - \left(q - 2 \right) \ln \left(1 + P + Q + S \right) \right]. \tag{10}$$

Using the spinodals to find the continuous transitions and the free energy to determine the coexistence surfaces we built the whole phase diagram of the system. Before presenting

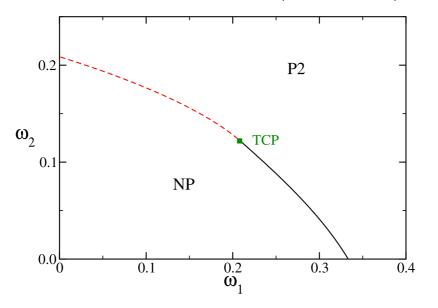


Figure 4. Phase diagram for $\omega_3 = 0$. The red curve (above the tricritical point—TCP) is a first-order transition and the black line (below the TCP) is a continuous transition between the NP and P2 phases. The TCP is indicated by the green square.

the complete three-dimensional phase diagram, in the space defined by the statistical weights ω_1 , ω_2 , and ω_3 , it is instructive look at the thermodynamic behavior in some cuts of the parameter space. All results presented below are for a lattice of coordination q = 4 and qualitatively identical diagrams are obtained for other values of q > 2.

The diagram for $\omega_3 = 0$ (K = 2) is shown in figure 4. For small values of ω_2 , we find a continuous transition, between the NP and P2 phases, which ends up at a tricritical point (TCP) located at $\omega_1^{\text{TCP}(K=2)} = 0.2177$ and $\omega_2^{\text{TCP}(K=2)} = 0.1146$. Above the tricritical point the transition becomes discontinuous. It is important to stress that this particular case ($\omega_3 = 0$) was studied by one of the authors in [13], considering distinguishable monomers and using the *natural* initial conditions method to find the coexistence lines. There, only a discontinuous transition between the non-polymerized phase and a polymerized one (called P2 here) was found. We notice that the diagram of [13] changes if Gujrati's prescription is used to obtain the bulk free energy and the coexistence lines are determined using this free energy. Since this latter procedure is better grounded than the earlier one based on natural initial conditions [6], the results provided by it are more reliable. We also notice that the phase diagram found here is very similar to one obtained for the RF model in [6]. However, the RF tricritical point was located at $\omega_1^{\text{RF}} = 1/3$ and $\omega_2^{\text{RF}} = 1/9$ [6], which is far from the location found here. A generalization of the model for K = 2, with the RA and RF models as particular cases, shows a line of tricritical points joining those for the two models [14].

For increasing values of ω_3 , the qualitative behavior of the phase diagrams, in the (ω_1, ω_2) plane, is similar to that depicted in figure 4. Thus, there is a tricritical point (TCP) line in the three-dimensional phase diagram. This line ends up at a multicritical point (MCP), located at ($\omega_1^{MCP} = 0.270\,0819$, $\omega_2^{MCP} = 0.018\,2769$, $\omega_3^{MCP} = 0.045\,0771$), so

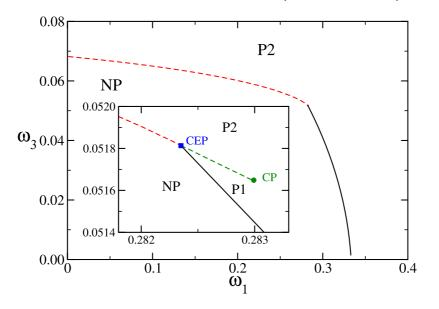


Figure 5. Phase diagram for $\omega_2 = 0$. At the red (left of the critical endpoint— CEP) and the magenta (right of the CEP) curves we find first-order transitions between the polymerized phase (P1) and the non-polymerized phase (NP) and between the two polymerized phases, respectively. The black line (below the CEP) corresponds to continuous transitions between the NP and the polymerized phases. The blue (square) and magenta (circle) points are the critical endpoint (CEP) and a critical point (CP), respectively. All these features are better seen in the inset, which shows a small region close to the point where the discontinuous (NP-P2) and continuous (NP-polymerized) transition lines meet.

the TCP line lies in the region $0 \le \omega_3 < \omega_3^{\text{MCP}}$. For $\omega_3 > \omega_3^{\text{MCP}}$, more complex diagrams are found, as will be discussed below. The location of this multicritical point may be determined by noting that it corresponds to a higher order NP root of the fixed point equations. This will be discussed in some detail in appendix **B**.

A rich phase diagram was found in the $\omega_2 = 0$ plane, as shown in figure 5. For small values of ω_1 there is a first-order transition between the NP and P2 phases, ending at a critical endpoint (CEP), located at $\omega_1^{\text{CEP}} \approx 0.2823$ and $\omega_3^{\text{CEP}} \approx 0.0518$. In a tiny region of the phase diagram, where $\omega_1 > \omega_1^{\text{CEP}}$ and $\omega_3 \leq \omega_3^{\text{CEP}}$, the second polymerized phase (P1) was found. The two polymerized phases (P1 and P2) coexist on a line which limits this region until a critical point is reached (at $\omega_1^{\text{CP}} \approx 0.2831$ and $\omega_3^{\text{CP}} \approx 0.0516$). This is shown in the inset of figure 5. Below the coexistence line (for $\omega_1 > \omega_1^{\text{CEP}}$ and $\omega_3 < \omega_3^{\text{CEP}}$), there is a continuous transition line between the NP and the polymerized phases.

Comparing the phase diagram of figure 5 with the one for the RF model (for $\omega_2 = 0$) [6], we can see that the qualitative picture is the same. However, in the RF model, the P1–P2 coexistence region is larger than the one for the RA model. Besides, as shown in [6], for the RF model, the phase P1 is characterized by $\rho_1 \gg \rho_2, \rho_3$ at the coexistence with the P2 phase, for which $\rho_1 \sim \rho_2 \sim \rho_3$. On the other hand, here we found that in the P1 and P2 phases all densities are of the same order, and thus the two phases have the same symmetries. In figure 6, we show the densities (defined in equation (6)) for



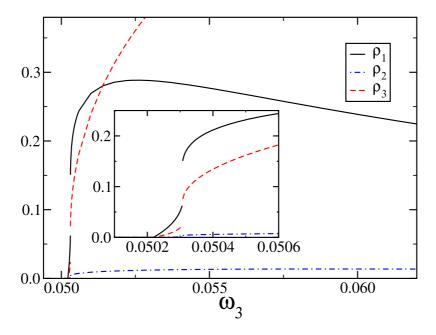


Figure 6. Densities as a function of ω_3 , for $\omega_1 = 0.2799$ and $\omega_2 = 0.004$. In the inset we show a detail of the region with discontinuous transitions.

increasing values of ω_3 , with ω_1 and ω_2 fixed in the P1–P2 coexistence region. In the face of this result, we can conclude that the restriction imposed in the RF model changes the nature of the P1 phase, which became approximately a SAW in that case, with dominance of sites with a single monomer, while when immediate reversals (the RA model) for the walks are allowed, the P1 phase behaves like a regular polymerized phase in the MMS model. We propose that this difference of the P1 phase in the two models may explain the different regimes found in the phase boundaries in the canonical simulations of Krawczyk *et al* [11]. This point will be discussed in more detail below.

The (ω_1, ω_3) phase diagrams are similar to the one in figure 5, for all ω_2 smaller than the multicritical point value $(\omega_2 < \omega_2^{\text{MCP}})$. Therefore, we have lines of CP and CEP in the phase diagram and a P1–P2 coexistence surface between these lines. Thus, there exists a NP–P2 coexistence surface and an NP–polymerized critical surface in the threedimensional diagram. For increasing values of ω_2 , the CP line gets closer to the CEP line, making the numerical determination of their locations very hard. At the multicritical point these lines meet, together with the TCP line. When $\omega_2^{\text{MCP}} < \omega_2 < \omega_2^{\text{TCP}(K=2)}$, the tricritical point line crosses the (ω_1, ω_3) plane and the $\omega_1 \times \omega_3$ diagrams resemble the one shown in figure 4.

In figure 7, we show several diagrams, in the (ω_2, ω_3) plane, for different fixed values of ω_1 . For $\omega_1 = 0$ (figure 7(a)), there is only a NP-P2 coexistence line and, for $\omega_1 < \omega_1^{\text{TCP}(K=2)}$, similar diagrams are obtained, forming the NP-P2 coexistence surface. In the range $\omega_1^{\text{TCP}(K=2)} < \omega_1 < \omega_1^{\text{MCP}}$, the NP-P2 transition may be continuous or discontinuous, and the two transition lines meet at a tricritical point. In figure 7(b) we show an example of these diagrams for $\omega_1 = 0.23$. Finally, for $\omega_1 > \omega_1^{\text{MCP}}$, we find the same behavior of the (ω_1, ω_3) diagram for small ω_2 (see figure 5), with two coexistence

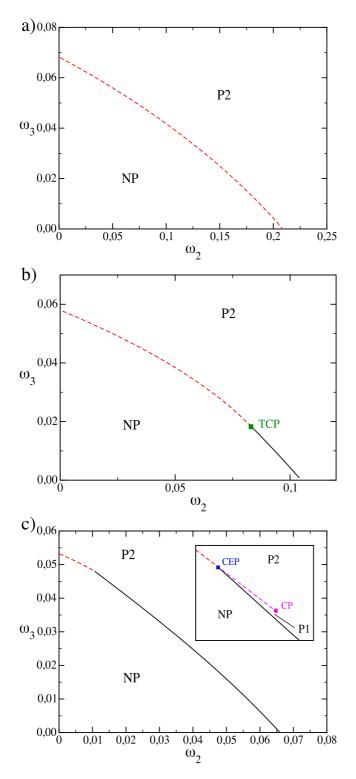


Figure 7. Phase diagrams for (a) $\omega_1 = 0.0$, (b) $\omega_1 = 0.23$ and (c) $\omega_1 = 0.275$. The red and magenta (dashed) curves show NP–P2 and P1–P2 discontinuous transitions, respectively. The black line shows the NP–polymerized continuous transition.

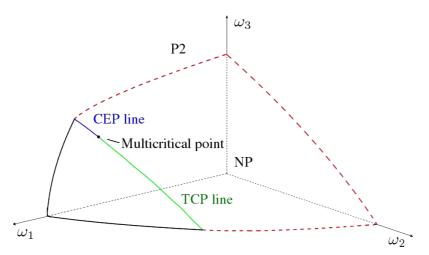


Figure 8. Sketch of the three-dimensional phase diagram. The NP–P2 discontinuous transition surface (red, dashed lines) and the NP–polymerized critical surface (black, continuous line) are shown. The P1–P2 coexistence surface and critical line close to the CEP line are too small to be represented here.

lines (NP-P2 and P1-P2) which meet at a critical endpoint, where the line of continuous transition between the NP and the polymerized phases ends (see figure 7(c)).

Again, the diagrams found here with fixed ω_1 are similar to those of the RF model [6]. The main difference is that the tricritical and critical endpoint lines of the RA model are functions of the three parameters (ω_1 , ω_2 and ω_3), while in the RF model these lines lie in the plane $\omega_1 = 1/3$. In the same way, in the RA model the NP-polymerized continuous transition appears as a curved surface, while in the RF model, it is located in the plane $\omega_1 = 1/3$.

A sketch of the whole three-dimensional phase diagram is shown in figure 8, summarizing the features that we have discussed above. Like what we discussed above, the CEP and CP lines are very close in the phase diagram and we cannot distinguish the two lines in figure 8. Therefore, we show only the CEP line in the diagram, but it is important to keep in mind that there is also a CP line in the neighborhood of this line. In particular, due to the existence of this additional coexistence surface between the two polymerized phases, the NP-P critical surface and the NP-P coexistence surface do not meet tangentially at the CEP line, and the angle between the vectors normal to the two surfaces at this line becomes larger as we move further from the multicritical point, where the tricritical, critical endpoint and P1-P2 critical lines meet tangentially. Therefore, this angle is largest when $\omega_2 = 0$, as may be seen in figure 5.

4. Final discussions and conclusions

Although the Bethe lattice solution of the RA model is close to that of the restrictive RF model, the polymerized phases P1 are very different in the two models. Moreover, in the RF model the continuous transition surface exists between the NP and P1 phases only, while here the main part of this surface lies between the NP and a polymerized phase that cannot be identified as P1 or P2, because it is located above the critical point line. These

results may explain the difference found in the canonical simulations of Krawczyk et al [11] between the RA and RF models. For the RF model, Krawczyk *et al* [11] suggest a canonical phase diagram with discontinuous and continuous transition lines which meet at a tricritical point, between a SAW-like phase (sites occupied mainly by a single monomer) and a collapsed one (sites predominantly with two or three monomers). The location of the TCP is not defined precisely by the simulations, but the authors suggest that it is in the region of attractive interaction between monomers, namely, the first quadrant in the (β_1, β_2) parameter space. The Bethe lattice solution of this model [6] shows that, in fact, there is a SAW-like phase (the NP-P1 critical surface) and a collapsed phase (the NP-P2 coexistence surface). However, the discontinuous and continuous transition lines, suggested in the simulations, are a tricritical and a CEP line in this approximation, respectively. On the other hand, no SAW-collapsed transition was found in the simulations of the RA model in [11]. This is in agreement with our results, because here the NPpolymerized critical surface does not lead to a SAW-like phase in the canonical diagram. In contrast with the RF model case, where the sites are predominantly visited by one monomer, here the densities in phase P1 are of the same order and depend only on the statistical weights (ω_i) , like in the phase P2. Thus, the NP-polymerized critical surface and the NP-P2 coexistence surface are both associated with collapsed phases, since the sites are occupied predominantly by more than one monomer in both cases. The former leads to a collapsed phase with low density (CLD) of monomers and the latter has a larger density (CHD). We believe that the similarity between these phases makes it difficult to distinguish between them in the simulations, which could have led to the conclusion of no transition for the canonical RA model reached in [11].

In order to compare our grand-canonical results for the RA with the canonical ones obtained in the simulations for the RF model [11], we map our grand-canonical diagram into the canonical one. As was discussed in [6], the canonical variables used in the simulations [11] are related to the Boltzmann weights of our solution as

$$\beta_1 = \ln \left[\frac{\omega_2}{\omega_1^2} \right] \quad \text{and} \quad \beta_2 = \ln \left[\frac{\omega_3}{\omega_1^3} \right],$$
(11)

and in the canonical formalism we are always restricted to the boundary of the NP phase. The canonical phase diagram which we found in the β_1, β_2 parameter space is shown in figure 9. Like what we discussed above, we found two collapsed phases with high (CHD) and low (CLD) monomer densities that are related to the grand-canonical NP-P2 coexistence surface and NP-polymerized critical surface, respectively.

The CLD-CHD transitions are always continuous, but of different types: for values of β_2 below the multicritical point there is a tricritical line and above this point a critical endpoint line separates the two phases. The multicritical point is located at $\beta_1 = -1.384\,0554$ and $\beta_2 = 0.827\,7081$. The same behavior was found in the Bethe lattice solution of the RF model [6], but there the whole TCP line lies in the region of negative values for the negative β_2 axis ($\beta_1 = 0, \beta_2 < 0$) and the MCP is placed at the origin ($\beta_1 = \beta_2 = 0$). Curiously, here the MCP is located in a region with repulsive interaction between monomers at the same site, when only two monomers are present. Thus, in this region, sites occupied by two monomers are penalized, while sites with one or three monomers are favored. In fact, in figure 6, that shows the densities in a region close to the MCP, we can see that $\rho_1, \rho_3 \gg \rho_2$.

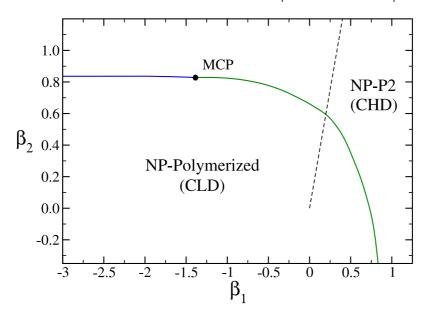


Figure 9. Canonical phase diagram. The green curve (below the MCP, represented by the black circle) is the tricritical line and the blue one (above the MCP) is the CEP line. On the line $\beta_2 = 3\beta_1$ (dashed) the MMS-RA model is related to the SASAW's model.

A connection can be established between the MMS and the SASAW's models, as was already discussed in [6]. If we suppose that only monomers located at the same site interact pairwise with an attractive energy $-\epsilon$, in the grand-canonical ensemble we should have $\omega_1 = z$, $\omega_2 = z^2 \omega$, and $\omega_3 = 3z^3 \omega$, where, as before, $\omega = \exp(\beta \epsilon)$. In the canonical situation, from equations (11), this leads to $\beta_2 = 3\beta_1 = 3\omega$. This line is shown in figure 9, and it crosses the tricritical line, so the collapse transition in the subspace of the parameter space where the MMS-RA model on the Bethe lattice with K = 3 is related to the SASAW's model is tricritical, as it is also in the SASAW's model.

In conclusion, to study the thermodynamic behavior of models for complex fluids such as the one considered here, for which exact solutions are usually difficult to obtain, we think it is useful to combine numerical simulations with approximate analytic solutions. In particular, the findings in this work suggest that the qualitative behavior of the MMS model without restrictions (RA) may be similar to that of the restricted model (RF). Also, on the Bethe lattice, the MMS model shows a behavior which is close to that of the standard SAW's model for the collapse transition of polymers. Of course one has to be aware that Bethe lattice solutions, like all mean-field-like approximations, overestimate the interactions, and therefore may predict phase transitions in situations where better approximations or exact solutions find none, but in our opinion the results found on the Bethe lattice for the MMS model suggest that additional investigations using simulations or other more precise techniques are desirable.

Acknowledgments

We acknowledge partial financial support by the Brazilian agencies CNPq and FAPERJ.

Appendix A. Recursion relations for the ppf's and their ratios

Whenever appropriate, the contributions to the sums begin with a product of two numerical factors, the first of which is the multiplicity of the configuration of the incoming bonds, the second being the multiplicity of the connections with the monomers located at the new root site. In the expressions below, $f_i \equiv {\sigma \choose i} g_0^i$, where $\sigma = q - 1$ is the ramification of the tree. The recursion relations for the fifteen partial partition functions are

$$\begin{split} g_0' &= f_0 + \omega_1 [f_2 g_1^2 + f_1 g_2] + \omega_2 [f_4 \times 3g_1^4 + 3f_3 \times 3g_1^2 g_2 + 3f_3 g_1^2 (g_3 + g_4 + 2g_5) \\ &\quad + 2f_2 \times 3g_1 g_6 + 2f_2 g_1 (g_7 + g_8 + 2g_9) + f_2 \times 3g_2^2 + 2f_2 g_2 (g_3 + g_4 + 2g_5) \\ &\quad + f_1 g_{10}] + \omega_3 [f_6 \times 15g_1^6 + 5f_5 \times 15g_1^4 g_2 + 6f_4 \times 15g_1^2 g_2^2 + 12f_4 \\ &\quad \times 6g_1^2 g_2 (g_3 + g_4 + 2g_5) + 6f_3 \times 15g_1 g_2 g_6 + 6f_3 \times 6g_1 g_2 (g_7 + g_8 + 2g_9) \\ &\quad + 5f_5 \times 6g_1^4 (g_3 + g_4 + 2g_5) + 6f_4 \times 2g_1^2 (g_3 + g_4 + 2g_5)^2 + 6f_3 \\ &\quad \times 6g_1 (g_3 + g_4 + 2g_5) g_6 + 6f_3 \times 2g_1 (g_3 + g_4 + 2g_5) (g_7 + g_8 + 2g_9) \\ &\quad + 4f_4 \times 15g_1^3 g_6 + 4f_4 \times 6g_1^3 (g_7 + g_8 + 2g_9) + 3f_3 \times 6g_1^2 g_{10} \\ &\quad + 3f_3 g_1^2 (g_{11} + 2g_{12} + 4g_{13}) + 2f_2 g_1 g_{14} + f_3 \times 15g_2^3 + 3f_3 \\ &\quad \times 6g_2^2 (g_3 + g_4 + 2g_5) + 3f_3 \times 2g_2 (g_3 + g_4 + 2g_5)^2 + 2f_2 \times 6g_2 g_{10} \\ &\quad + f_2 \times 15g_6^2 + 2f_2 \times 6g_6 (g_7 + g_8 + 2g_9) + f_2 \times 2 (g_7 + g_8 + 2g_9)^2]; \quad (A.1) \\ g_1' = \omega_1 f_1 g_1 + \omega_2 [f_3 \times 3g_1^3 + 2f_2 \times 3g_1 g_2 + 2f_2 g_1 (g_3 + g_4 + 2g_5) + f_1 \times 3g_6 \\ &\quad + f_1 (g_7 + g_8 + 2g_9)] + \omega_3 [f_5 \times 15g_1^5 + 4f_4 \times 15g_1^3 g_2 + 3f_3 \times 15g_1 g_2^2 + 6f_3 \\ &\quad \times 6g_1 g_2 (g_3 + g_4 + 2g_5)^2 + 3f_3 \times 15g_1^2 g_6 + 3f_3 \times 6g_1^2 (g_7 + g_8 + 2g_9) \\ &\quad + 2g_1 (g_3 + g_4 + 2g_5)^2 + 3f_3 \times 15g_1^2 g_6 + 3f_3 \times 6g_1^2 (g_7 + g_8 + 2g_9) \\ &\quad + 2g_1 (g_3 + g_4 + 2g_5)^2 + 3f_3 \times 15g_1^2 g_6 + 3f_3 \times 6g_1^2 (g_7 + g_8 + 2g_9) \\ &\quad + 2g_1 (g_3 + g_4 + 2g_5)^2 + 3f_3 \times 15g_1^2 g_6 + 3f_3 \times 6g_1^2 (g_7 + g_8 + 2g_9) \\ &\quad + 2g_1 (g_3 + g_4 + 2g_5)^2 + 3f_3 \times 15g_1^2 g_6 + 3f_3 \times 6g_1^2 (g_7 + g_8 + 2g_9) \\ &\quad + 2g_1 (g_3 + g_4 + 2g_5)^2 + 3f_3 \times 15g_1^2 g_6 + 3f_3 \times 6g_1^2 (g_7 + g_8 + 2g_9) \\ &\quad + 2g_1 (g_3 + g_4 + 2g_5)^2 + 3f_3 \times 15g_1^2 g_6 + 3f_3 \times 6g_1^2 (g_7 + g_8 + 2g_9) \\ &\quad + 2g_1 (g_3 + g_4 + 2g_5)^2 + 3f_3 \times 15g_1^2 g_6 + 3f_3 \times 6g_1^2 (g_7 + g_8 + 2g_9) \\ &\quad + 2g_1 (g_3 + g_4 + 2g_5)^2 + 3f_3 \times 15g_1^2 g_6 + 3f_3 \times 6g_1^2 (g_7 + g_8 + 2g_9) \\ &\quad + 2g_1 (g_3 + g_4 + 2g_5)^2 + 3f_3 \times 15g_1^2 g_6 + 3f_3 \times 6g_1^2 (g_7 + g_8 + 2g_9) \\ &\quad + 2g_1 (g_3 +$$

$$+ 2f_2 \times 6g_1g_{10} + 2f_2g_1(g_{11} + 2g_{12} + 4g_{13}) + 2f_2 \times 15g_2g_6 + 2f_2 \times 6g_2(g_7 + g_8 + 2g_9) + 2f_2 \times 6(g_3 + g_4 + 2g_5)g_6 + 2f_2 \times 2(g_3 + g_4 + 2g_5)(g_7 + g_8 + 2g_9) + f_1g_{14}];$$
(A.2)

$$g_{2}' = \omega_{2}[f_{2}g_{1}^{2} + f_{1}g_{2}] + \omega_{3}[f_{4} \times 6g_{1}^{4} + 3f_{3} \times 6g_{1}^{2}g_{2} + 3f_{3} \times 2g_{1}^{2}(g_{3} + g_{4} + 2g_{5}) + 2f_{2} \times 6g_{1}g_{6} + 2f_{2} \times 2g_{1}(g_{7} + g_{8} + 2g_{9}) + f_{2} \times 6g_{2}^{2} + 2f_{2} \times 2g_{2}(g_{3} + g_{4} + 2g_{5}) + f_{1} \times 2g_{10}];$$
(A.3)

$$g'_{3} = \omega_{1} + \omega_{2}[f_{2}g_{1}^{2} + f_{1}g_{2}] + \omega_{3}[f_{4} \times 3g_{1}^{4} + 3f_{3} \times 3g_{1}^{2}g_{2} + 3f_{3}g_{1}^{2}(g_{3} + g_{4} + 2g_{5}) + 2f_{2} \times 3g_{1}g_{6} + 2f_{2}g_{1}(g_{7} + g_{8} + 2g_{9}) + f_{2} \times 3g_{2}^{2} + 2f_{2}g_{2}(g_{3} + g_{4} + 2g_{5}) + f_{1}g_{10}];$$
(A.4)

$$g'_{4} = \omega_{2}f_{1}(g_{3} + g_{4}) + \omega_{3}[3f_{3}g_{1}^{2}(g_{3} + g_{4}) + 2f_{2}g_{1}(g_{7} + g_{8}) + 2f_{2}g_{2}(g_{3} + g_{4}) + f_{1}g_{10} + f_{1}g_{11}];$$
(A.5)

$$g'_{5} = \omega_{2}f_{1}g_{5} + \omega_{3}[3f_{3}g_{1}^{2}g_{5} + 2f_{2}g_{1}g_{9} + 2f_{2}g_{2}g_{5} + f_{2}(g_{3} + g_{4} + 2g_{5})^{2} + f_{1}(g_{12} + 2g_{13})];$$
(A.6)

$$g_6' = \omega_3 [f_3 g_1^3 + 2f_2 g_1 g_2 + f_1 g_6]; \tag{A.7}$$

 $\mathrm{doi:} 10.1088/1742\text{-} 5468/2011/01/P01026$

$$g_{7}' = \omega_{2}f_{1}g_{1} + \omega_{3}[f_{3} \times 3g_{1}^{3} + 2f_{2} \times 3g_{1}g_{2} + 2f_{2}g_{1}(g_{3} + g_{4} + 2g_{5}) + f_{1} \times 3g_{6} + f_{1}(g_{7} + g_{8} + 2g_{9})];$$
(A.8)

$$g'_8 = \omega_3 [2f_2g_1(g_3 + g_4) + f_1(g_7 + g_8)]; \tag{A.9}$$

$$g'_9 = \omega_3 [2f_2 g_1 g_5 + f_1 g_9]; \tag{A.10}$$

$$g_{10}' = \omega_3 [f_2 g_1^2 + f_1 g_2]; \tag{A.11}$$

$$g_{11}' = \omega_2 + \omega_3 [f_2 g_1^2 + f_1 g_2]; \tag{A.12}$$

$$g_{12}' = \omega_3 f_1(g_3 + g_4); \tag{A.13}$$

$$g'_{13} = \omega_3 f_1 g_5;$$
 (A.14)

$$g_{14}' = \omega_3 f_1 g_1. \tag{A.15}$$

Denoting the binomial coefficients as $b_i \equiv {\sigma \choose i}$, the recursion relations for the ratios of ppf's defined in equations (3) are

$$R_{1}^{\prime} = \frac{1}{D} [\omega_{1}b_{1}R_{1} + \omega_{2}(3b_{3}R_{1}^{3} + 6b_{2}R_{1}R_{2} + 2b_{2}R_{1}R_{3} + 3b_{1}R_{4} + b_{1}R_{5}) + \omega_{3}(15b_{5}R_{1}^{5} + 60b_{4}R_{1}^{3}R_{2} + 45b_{3}R_{1}R_{2}^{2} + 36b_{3}R_{1}R_{2}R_{3} + 24b_{4}R_{1}^{3}R_{3} + 6b_{3}R_{1}R_{3}^{2} + 45b_{3}R_{1}^{2}R_{4} + 18b_{3}R_{1}^{2}R_{5} + 12b_{2}R_{1}R_{6} + 2b_{2}R_{1}R_{7} + 30b_{2}R_{2}R_{4} + 12b_{2}R_{2}R_{5} + 12b_{2}R_{3}R_{4} + 4b_{2}R_{3}R_{5} + b_{1}R_{8})];$$
(A.16)

$$R'_{2} = \frac{1}{D} [\omega_{2}(b_{2}R_{1}^{2} + b_{1}R_{2}) + \omega_{3}(6b_{4}R_{1}^{4} + 18b_{3}R_{1}^{2}R_{2} + 6b_{3}R_{1}^{2}R_{3} + 12b_{2}R_{1}R_{4} + 4b_{2}R_{1}R_{5} + 6b_{2}R_{2}^{2} + 4b_{2}R_{2}R_{3} + 2b_{1}R_{6})];$$
(A.17)

$$R'_{3} = \frac{1}{D} [\omega_{1} + \omega_{2}(b_{2}R_{1}^{2} + b_{1}R_{2} + b_{1}R_{3}) + \omega_{3}(3b_{4}R_{1}^{4} + 9b_{3}R_{1}^{2}R_{2} + 6b_{3}R_{1}^{2}R_{3} + 6b_{2}R_{1}R_{4} + 4b_{2}R_{1}R_{5} + 3b_{2}R_{2}^{2} + 4b_{2}R_{2}R_{3} + 2b_{2}R_{3}^{2} + 2b_{1}R_{6} + b_{1}R_{7})]; \quad (A.18)$$

$$R'_{4} = \frac{\omega_{3}}{D} [b_{3}R_{1}^{3} + 2b_{2}R_{1}R_{2} + b_{1}R_{4}];$$
(A.19)

$$R'_{5} = \frac{1}{D} [\omega_{2}b_{1}R_{1} + \omega_{3}(3b_{3}R_{1}^{3} + 6b_{2}R_{1}R_{2} + 4b_{2}R_{1}R_{3} + 3b_{1}R_{4} + 2b_{1}R_{5})];$$
(A.20)

$$R_6' = \frac{\omega_3}{D} [b_2 R_1^2 + b_1 R_2]; \tag{A.21}$$

$$R_7' = \frac{1}{D} [\omega_2 + \omega_3 (b_2 R_1^2 + b_1 R_2 + 2b_1 R_3)];$$
(A.22)

$$R_8' = \frac{\omega_3}{D} b_1 R_1. \tag{A.23}$$

doi:10.1088/1742-5468/2011/01/P01026

The denominator D is defined as

$$D = 1 + \omega_1 (b_2 R_1^2 + b_1 R_2) + \omega_2 (3b_4 R_1^4 + 9b_3 R_1^2 R_2 + 3b_3 R_1^2 R_3 + 6b_2 R_1 R_4 + 2b_2 R_1 R_5 + 3b_2 R_2^2 + 2b_2 R_2 R_3 + b_1 R_6) + \omega_3 (15b_6 R_1^6 + 75b_5 R_1^4 R_2 + 90b_4 R_1^2 R_2^2 + 72b_4 R_1^2 R_2 R_3 + 36b_3 R_1 R_3 R_4 + 90b_3 R_1 R_2 R_4 + 36b_3 R_1 R_2 R_5 + 30b_5 R_1^4 R_3 + 12b_4 R_1^2 R_3^2 + 12b_3 R_1 R_3 R_5 + 60b_4 R_1^3 R_4 + 24b_4 R_1^3 R_5 + 18b_3 R_1^2 R_6 + 3b_3 R_1^2 R_7 + 2b_2 R_1 R_8 + 15b_3 R_2^3 + 18b_3 R_2^2 R_3 + 6b_3 R_2 R_3^2 + 12b_2 R_2 R_6 + 2b_2 R_2 R_7 + 4b_2 R_3 R_6 + 15b_2 R_4^2 + 12b_2 R_4 R_5 + 2b_2 R_5^2).$$
(A.24)

Appendix B. Determination of the location of the multicritical point

The multicritical point may be defined as the common point of the lines of tricritical points and critical endpoints, as may be seen in the full phase diagram depicted in figure 8. This definition, however, does not lead directly to a precise algorithm for determining the location of the multicritical point, due to the rather intricate nonlinear fixed point equations which need to be handled for this purpose. Sometimes, in Bethe or Husimi lattice solutions, it may be possible to reduce the fixed point equations to a polynomial, and then the higher order transition loci can be identified with the higher order roots of the NP fixed point; an example of this procedure is described for the particular case K = 2 of the RF–RA model in [14]. We were not able to accomplish a similar calculation in the present case.

Another possibility, which was used for the K = 3 RF model in [6], is to assume that, close to the NP fixed point, the remaining ratios may be expanded in powers of one of them. By expanding the fixed point equations in powers of the chosen ratio, one then requires the higher order transition loci to be a higher order root of the resulting set of equations in the parameters of the model and the expansion coefficients. In the present case, we expanded the remaining ratios in powers of R_1 and found a consistent solution of this kind by requiring the multicritical point to satisfy the expanded fixed point equations up to order R_1^5 . This rather high order is necessary due to parity effects that we found in the expansions of the ratios. We assumed that, up to order R_1^5 , the ratios may be expanded as follows:

$$R_2 = a_{22}R_1^2 + a_{24}R_1^4, \tag{B.1a}$$

$$R_3 = a_{30} + a_{32}R_1^2 + a_{34}R_1^4, (B.1b)$$

$$R_4 = a_{43}R_1^3 + a_{45}R_1^5, \tag{B.1c}$$

$$R_5 = a_{51}R_1 + a_{53}R_1^3 + a_{55}R_1^5, \tag{B.1d}$$

$$R_6 = a_{62}R_1^2 + a_{64}R_1^4, \tag{B.1e}$$

$$R_7 = a_{70} + a_{72}R_1^2 + a_{74}R_1^4, \tag{B.1}$$

$$R_8 = a_{81}R_1 + a_{83}R_1^3 + a_{85}R_1^5.$$
(B.1g)

Now these expressions are substituted into the eight fixed point equations which are obtained by imposing $R'_i = R_i$ in the recursion relations for the ratios in equations (A.16)–(A.23). Expanding these fixed point equations up to order R_1^5 , using algebra software for

this task, we obtain several expansion coefficients of the fixed point equations. Considering the parity of the expansions shown in equations (B1) and denoting by C_{ij} the coefficient of order R_1^j in the fixed point equation obtained from the recursion relation for R_i , we are led to 21 equations $C_{i,i} = 0$, corresponding the coefficients (1,1), (1,3), (1,5), (2,2), (2,4), (3,0), (3,2), (3,4), (4,3), (4,5), (5,1), (5,3), (5,5), (6,1), (6,3), (6,5), (7,0), (7,2), (7,4),(8, 1), (8, 3) and (8, 5). In particular, $C_{3,0} = 0$ and $C_{7,0} = 0$ lead to the pair of equations (7) and (8) for the fixed point values of the NP phase presented above. The complete set of equations is too long to be given here. Solving this set of nonlinear algebraic equations for the 18 expansion coefficients a_{ij} and the three statistical weights ω_i , we obtain the result: $a_{22} = 0.488\,233\,5108, a_{24} = 0.286\,952\,3407, a_{30} = 0.332\,976\,7741, a_{32} = -0.038\,095\,922\,95,$ $a_{34} = 0.1519415331, a_{43} = 0.2048247034, a_{45} = -0.2633449211, a_{51} = 0.3220483966,$ $a_{53} = 0.181\,375\,1089, a_{55} = -0.651\,947\,8195, a_{62} = 0.201\,255\,7404, a_{64} = -0.261\,216\,9532,$ $a_{70} = 0.108\,334\,7046, a_{72} = 0.038\,725\,484\,34, a_{74} = -0.116\,900\,8783, a_{81} = 0.135\,231\,2919,$ $a_{83} = -0.2015959772$, and $a_{85} = 0.1269313668$ for the expansion coefficients and $\omega_1 = 0.270\,081\,9945, \,\omega_2 = 0.018\,276\,945\,93, \,\mathrm{and}\,\,\omega_3 = 0.045\,077\,097\,31$ for the statistical weights. We did some numerical calculations for the fixed point values of the ratios in the neighborhood of the multicritical point, and found that they are consistent with the expansion coefficients above.

References

- [1] Flory P J, 1966 Principles of Polymer Chemistry 5th edn (Ithaca, NY: Cornell University Press)
- [2] de Gennes P G, 1979 Scaling Concepts in Polymer Physics (Ithaca, NY: Cornell University Press)
- [3] Montroll E W and West B J, 1979 Studies in Statistical Mechanics vol VII Fluctuation Phenomena ed E W Montroll and J L Lebowitz (Amsterdam: North-Holland)
- [4] Nienhuis B, 1982 Phys. Rev. Lett. 49 1062
- [5] Domb C, 1970 J. Phys. C: Solid State Phys. 3 256
- [6] Oliveira T J, Stilck J F and Serra P, 2009 Phys. Rev. E 80 041804
- [7] de Gennes P G, 1972 Phys. Lett. A **38** 339
- See also the detailed description of this correspondence in Wheeler J C and Pfeuty P, 1981 Phys. Rev. A 24 1050
- [8] de Gennes P G, 1975 J. Phys. Lett. 36 1049
- [9] Derrida B and Saleur H, 1985 J. Phys. A: Math. Gen. 18 L1075
 Saleur H, 1986 J. Stat. Phys. 45 419
- [10] Duplantier B and Saleur H, 1987 Phys. Rev. Lett. 59 539
 Duplantier B, 1988 Phys. Rev. A 38 3647
- [11] Krawczyk J, Prellberg T, Owczarek A L and Rechnitzer A, 2006 Phys. Rev. Lett. 96 240603
- [12] Domb C and Joyce G S, 1972 J. Phys. C: Solid State Phys. 5 956
- [13] Serra P and Stilck J F, 2007 Phys. Rev. E 75 011130
- [14] Serra P and Stilck J F, 2011 Phys. Rev. E 83 012101
- [15] Oliveira T J, Stilck J F and Serra P, 2008 Phys. Rev. E 77 041103
- [16] Gujrati P D, 1995 Phys. Rev. Lett. 74 809